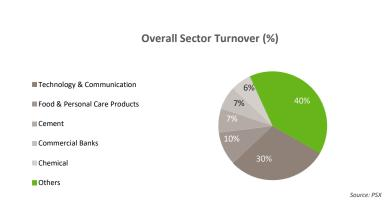
# **MARKET WRAP**

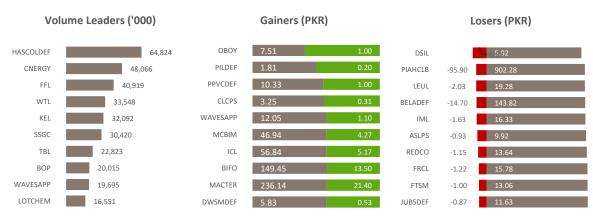


KSE-100 Index		KSE-All Index		KSE-30 Index	KSE-30 Index			KMI-All Index	
281 mn	▲ 0.29%	640 mn	▲ 0.12%	100 mn	▲ 0.26%	82 mn	▼ -0.02%	365 mn	▲ 0.06%
98,079.78	281.55	62,171.82	75.46	30,558.73	78.02	146,163.2	-29.20	42,602.56	25.12

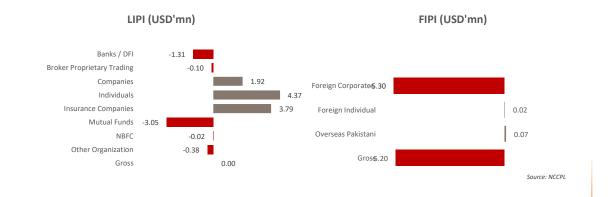
## **Market Summary**

The stock market on Monday remained volatile throughout the day and concluded the session in the green zone amid investors are assessing political volatility on the local front. The Benchmark KSE-100 index made an intra-day high and low at 99,317.47 (1,519.24 points) and 97,137.63 (-660.60 points) respectively while closed at 98,079.78 by gaining 281.55 points. PKR in today's interbank appreciated by Rs 0.0063 against USD and closed at Rs277.7527. The value of shares traded during the day was Rs25.616 billion. Market capitalization stood at around Rs12.531 trillion. Overall, trading volumes for the day decreased to 639.80 million shares compared with Friday's tally of 1,248 million. HASCOLDEF was the volume leader with 64.8 million shares, gaining Rs1.12 to close at Rs12.35. It was followed by CNERGY with 48.1 million shares, gaining Rs0.22 to close at Rs4.71 and FFL with 40.9 million shares, gaining Rs0.52 to close at Rs12.26.





Source: PSX



Abbasi and Company (Private) Limited

# PORTFOLIO INVESTMENTS (SECTOR WISE)



## (USD' mn)

		Cement	Banks	Fertilizer	Food	E&P	ОМС	Power	Tech	Textile	Others	Gross
	Banks / DFI	0.03	-0.29	0.40	-0.05	0.07	-0.03	-0.50	-0.31	-	-0.63	-1.31
	Broker Proprietary Trading	0.16	-0.32	-0.00	0.65	0.17	-0.05	0.11	-0.47	0.00	-0.36	-0.10
	Companies	0.69	0.43	0.02	0.01	-0.10	-0.21	-0.20	0.67	0.04	0.57	1.92
LIPI	Individuals	-0.10	1.24	0.90	-0.47	1.34	0.51	-1.07	0.08	-0.00	2.05	4.48
Portfolio	Insurance Companies	-0.06	0.55	0.40	-0.00	-0.00	0.03	2.79	-0.00	-0.00	0.07	3.79
	Mutual Funds	-0.31	-0.20	-0.02	-0.01	-0.69	-0.24	-0.69	0.06	-0.02	-1.12	-3.23
	NBFC	-0.01	-	-	-0.00	-	-0.01	-	-0.00	0.00	-0.01	-0.02
	Other Organization	-0.02	-0.01	-0.25	0.02	-0.03	0.00	-0.09	0.00	-0.00	0.07	-0.32
	LIPI Total	0.38	1.41	1.45	0.14	0.75	0.00	0.36	0.03	0.02	0.65	5.20

## (USD' mn)

		Cement	Banks	Fertilizer	Food	E&P	ОМС	Power	Tech	Textile	Others	Gross
	Foreign Corporates	-0.29	-1.67	-1.77	-0.00	-0.87	0.00	-0.39	-	-	-0.32	-5.30
<b>FIPI</b> Portfolio	Foreign Individual	-0.00	0.00	-	0.00	-	-0.00	-	0.02	-	0.00	0.02
Ortiono	Overseas Pakistani	-0.10	0.26	0.32	-0.14	0.11	-0.01	0.03	-0.06	-0.02	-0.33	0.07
	Total	-0.38	-1.41	-1.45	-0.14	-0.75	-0.00	-0.36	-0.03	-0.02	-0.65	-5.20

Source: NCCPL

Abbasi and Company (Private) Limited

# **INSIDER TRANSACTIONS**



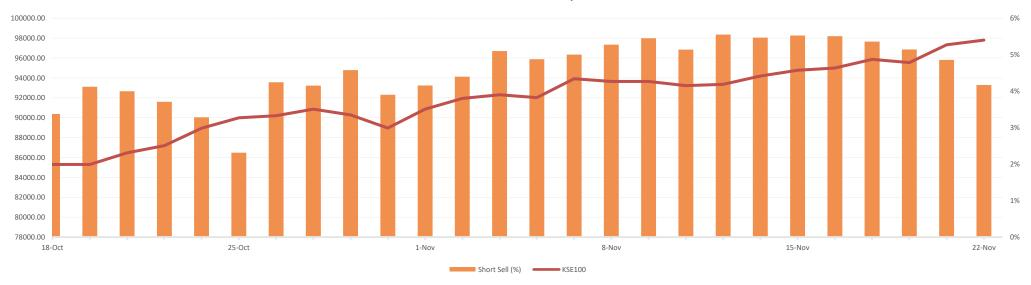
Sr. No.	Transaction Date	Symbol	Insider Name	Designation	Buy	Sell	Avg. Rate	Net Shares	Net Value
1	22/Nov/24	SGPL	Sohail Ahmed	Executive Director	-	303	9.40	-303	-2,848
2	25/Nov/24	MEBL	Mr. Muhammad Farhan Ul Haq Usmani	Executive	-	9,805	272.10	-9,805	-2,667,943
3	22/Nov/24	TBL	Treet Corporation Limited	Substantial Shareholder	-	3,374,568	17.15	-3,374,568	-57,873,841

Abbasi and Company (Private) Limited

# **FUTURES OPEN INTEREST**



## KSE-100 VS % Short Sell Of Total Open Interest



## Friday, November 22, 2024

Top 10 Short Sold Scrips	Short Sell Volume ('000)	% Of Open Interest	% Of Free Float	Last Day Short Sell Vol. ('000)	Change (%)
FFBL-NOV	655	62.11%	0.14%	750	12.7% ▼
ATRL-NOVB	540	43.13%	1.27%	706	23.5% ▼
EPCL-NOV	429	41.95%	0.19%	217	-
PSO-NOVB	794	29.37%	0.38%	488	62.8% ▲
FFC-NOV	189	28.46%	0.03%	201	5.6% ▼
SEARL-NOV	1,340	25.06%	0.52%	2,009	33.3% ▼
PIAHCLA-NOV	4,278	22.58%	2.26%	4,797	10.8% ▼
DGKC-NOV	999	20.04%	0.46%	1,031	3.2% ▼
GAL-NOV	282	18.73%	1.24%	267	5.9% ▲
YOUW-NOV	258	18.63%	0.34%	6	4310.8% ▲

# **DISCLAIMER**

This report has been prepared by Abbasi & Company (Private) Limited and is provided for information purposes only. Under no circumstances, this is to be used or considered as an offer to sell or solicitation of any offer to buy. While reasonable care has been taken to ensure that the information contained therein is not untrue or misleading at the time of publication, we make no representation as to its accuracy or completeness and it should not be relied upon as such. From time to time, Abbasi & Company (Private) Limited and or any of its officers or directors may, as permitted by applicable laws, have a position, or otherwise be interested in any transaction, in any securities directly or indirectly subject of this report. This report is provided only for the information of professional advisers who are expected to make their own investment decisions without undue reliance on this report. Investments in capital markets are subject to market risk and Abbasi & Company (Private) Limited accepts no responsibility whatsoever for any direct or indirect consequential loss arising from any use of this report or its contents. In particular, the report takes no account of the investment objectives, financial situation, and needs of investors, who should seek further professional advice or rely upon their own judgment and accumen before making any investment. The views expressed in this report are those of Abbasi & Company (Private) Limited as a firm may have business relationships, including investment—banking relationships, with the companies referred to in this report. Abbasi & Company (Private) Limited does not act as a market maker in the securities of the subject company. Abbasi & Company (Private) Limited or any officers, directors, associates or close relatives on thave a financial interest in the securities of the subject company of the subject company (Private) Limited or any officers, directors, associates or close relatives are not currently serving or have served in the past three years as a director or off

#### **VALIDITY OF THE PUBLICATION OR REPORT**

The information may be subject to change without notice, its accuracy is not guaranteed, it may be incomplete or condensed and it may not contain all material information concerning the company, jurisdiction or financial instruments referred to in this report. The valuations, opinions, estimates, forecasts, ratings or risk assessments herein constitutes a judgment as of the date of this report and were based upon several estimates and assumptions and are inherently subject to significant uncertainties and contingencies. It can be expected that one or more of the estimates on which the valuations, opinions, estimates, forecasts, ratings or risk assessments were based will not materialize or will vary significantly from actual results. Therefore, the inclusion of the valuations, opinions, estimates, forecasts, ratings or risk assessments described herein is not to be relied upon as a representation and/or warranty by Abbasi & Company (Private) Limited and/or its other associated and affiliated companies, that:

- I. Such valuations, opinions, estimates, forecasts, ratings or risk assessments or their underlying assumptions will be achieved, and
- II. There is any assurance that future results or events will be consistent with any such valuations, opinions, estimates, forecasts, ratings or risk assessments stated therein

## **DEFINITION OF TERMS**

TP	Target Price	DDM	Dividend Discount Model	FCF	Free Cash Flows
FCFE	Free Cash Flows to Equity	FCFF	Free Cash Flows to Firm	DCF	Discounted Cash Flows
PE	Price to Earnings Ratio	PB	Price to Book Ratio	BVPS	Book Value Per Share
EPS	Earnings Per Share	DPS	Dividend Per Share	ROE	Return of Equity
ROA	Return on Assets	SOTP	Sum of the Parts	JPB	Justified Price to Book

Ratings are updated to account for any development impacting the economy/sector/company, changes in analysts' assumptions or a combination of these factors.

#### **VALUATION METHODOLOGY**

To arrive at our Target Price, Abbasi & Company (Private) Limited uses different valuation methods which include:

- I. Discounted Cash Flow Model
- II. Dividend Discount Model
- III. Relative Valuation Model
- IV. Sum of Parts Valuation

### PREPARED BY

Muhammad Umair Javed Phone: (+92) 42 38302028

Ext: 118

Email: umairjaved@abbasiandcompany.com

### RESEARCH DEPARTMENT

6 - Shadman, Lahore Phone: (+92) 42 38302028; Ext: 116, 117 Email: research@abbasiandcompany.com web: www.abbasiandcompany.com

### **HEAD OFFICE**

6 - Shadman, Lahore Phone: (+92) 42 38302028 Email: support@abbasiandcompany.com

web: www.abbasiandcompany.com